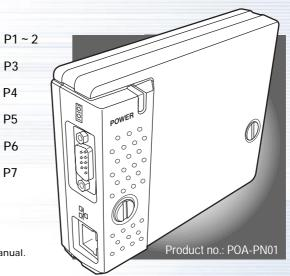




What's the PJ-Net Organizer? E-mail Notification Automatic Timer ON/OFF Web Management Multi-Control and Peripheral Equipment Control Specifications

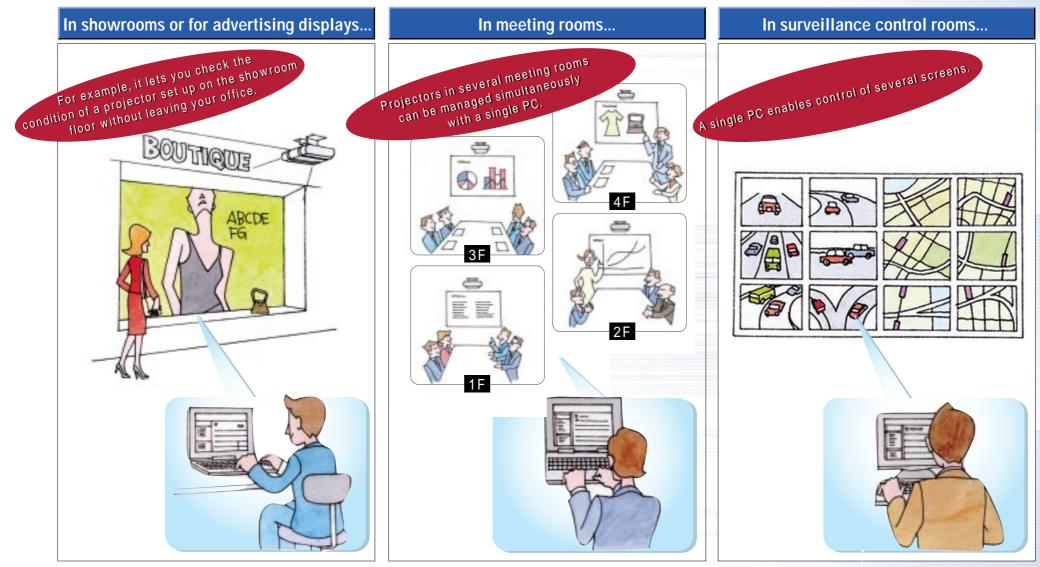


\*Please use this manual together with the PJ-Net Organizer Operation Manual.

**SANYO Electric Co., Ltd.** TV&Visual Display Products Divisions

## 1-1 What's the PJ-Net Organizer?

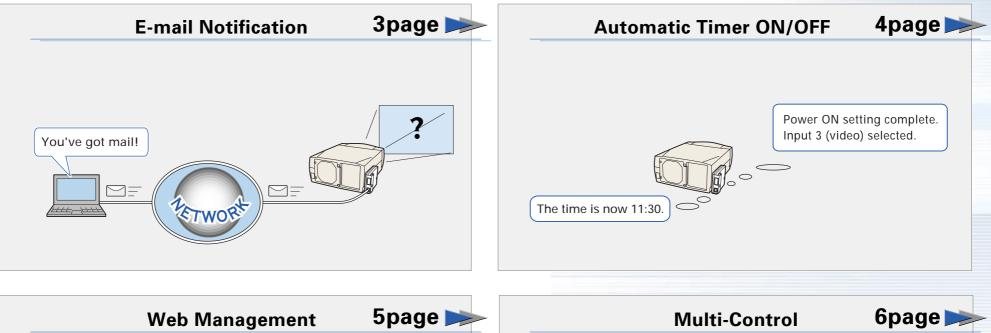
It lets you manage and control projectors over a LAN or other network.\*

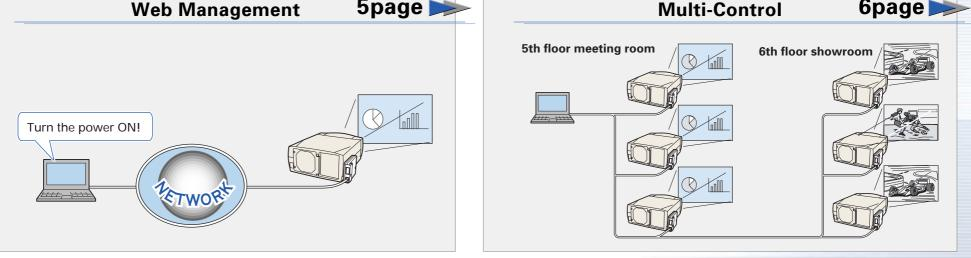


\* A verification test is needed for connecting via the Internet.


## 1-2 What's the PJ-Net Organizer?

## It gives you convenient functions like these.



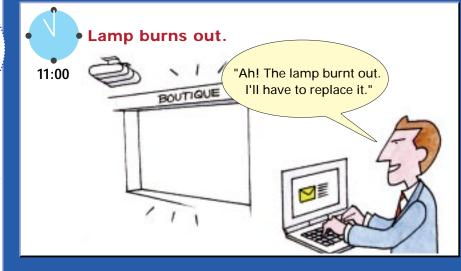


## 2-1 Convenient PJ-Net Organizer Functions – E-mail Notification



#### With the PJ-Net Organizer...

An e-mail message is sent to warn the system administrator or user when an error occurs in the projector or when it's time to replace the lamp.

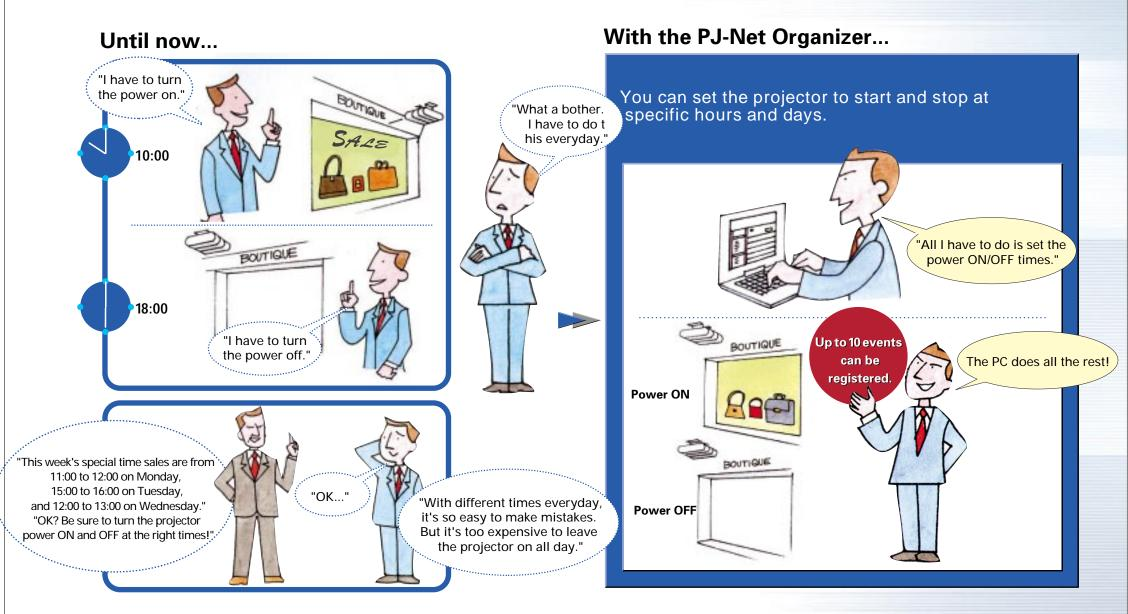


#### You can set the following e-mail notifications:

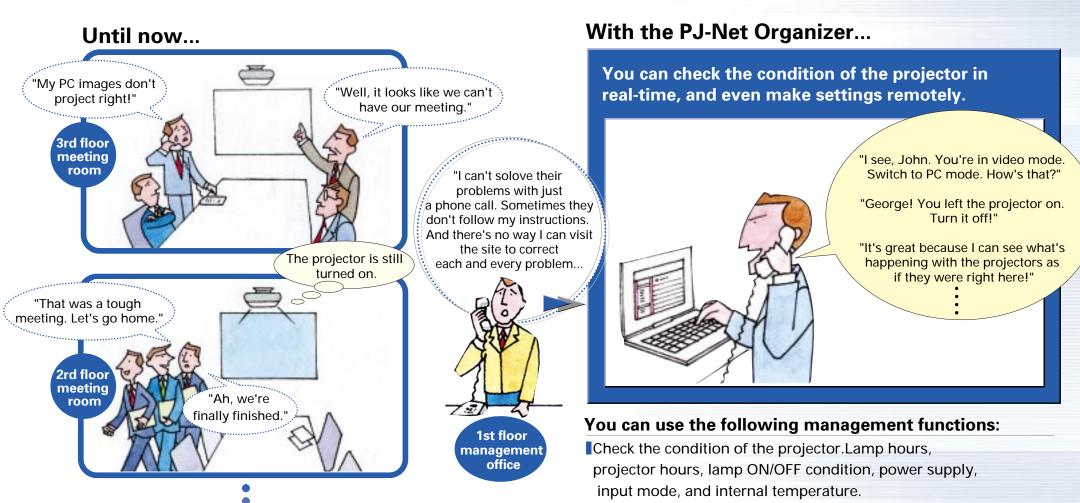
When the lamp burns out.

- When it's time for a periodic lamp replacement.
- When the lamp goes out due to a power supply problem.
- When the lamp goes out due to overheating.
- When the lamp goes out because someone presses the power button.
- When the power management function turns on.
- When the signal is interrupted.

#### 2-2 Convenient PJ-Net Organizer Functions –Automatic Timer ON/OFF

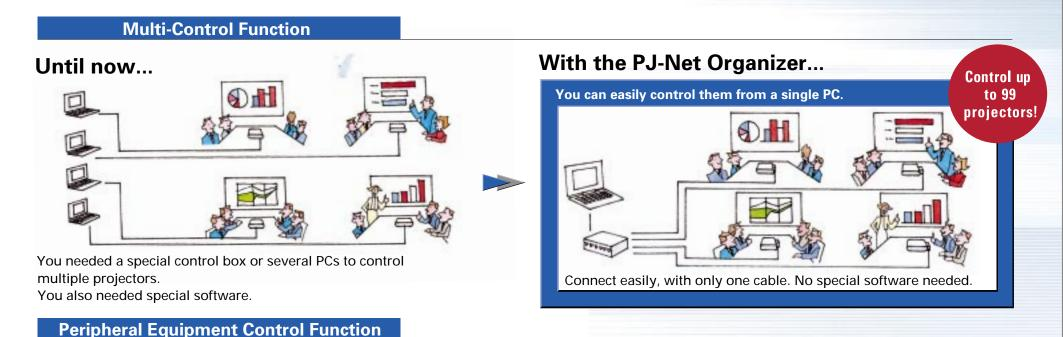


#### 2-3 Convenient PJ-Net Organizer Functions – Web Management




Operate the projector by remote control.Power on and off, input mode switching, PC adjustments, system adjustments, image adjustments, screen adjustment, audio adjustments, a variety of settings.

## 2 - 4 Convenient PJ-Net Organizer Functions -Multi-Control and Peripheral Equipment Control



# PJ-Net Organizer is equipped with a serial communications terminal (RS-232C). You can use this to connect to peripheral devices that have the same terminal, and control the devices over a network.



#### Product Specifications

Nomo	D   Not Organizar		
Name	PJ-Net Organizer		
LAN interface	Standards	IEEE802.9 (10Base-T)	
		IEEE802.3u (100Base-TX)	
	Data transfer rate	10 Mbps/100 Mbps	
	Data transfer mode	Half/full duplex	
	Connector shape	8-pin modular (RJ-45)	
Network protocol	TCP/IP	TCP/IP	
Serial interface	Serial interface	RS-232C	
	Communications speed	0.3/1.2/2.4/4.8/9.6/19.2/ 28.8/57.6/115.2 Kbps	
	Flow control	Hardware flow control (RTS/CTS, Xon/Xoff)	
	Parity check	Even/odd	
	Connector shape	Dsub 9-pin, male	
Power supply	Supplied from projector		
Power consumption	3.0W		
External dimensions	105 x 27.5 x 132mm (WxHxD) (Excluding protrusions)		
Weight	245g		
Built-in battery	Lithium battery, CR2032, 3.0 V		
Operating temperature	5 °35 °		
Storage temperature	-10 °60 °		

#### **LAN Port Specifications**

Connector shape (RJ-45 8-pin connector)



Pin No.	Signal Designation	Signal Function
1	TX+	Send data (+)
2	TX-	Send data (-)
3	RD+	Receive data (+)
4	(Not used)	
5	(Not used)	
6	RD-	Receive data (+)
7	(Not used)	
8	(Not used)	

#### **Serial Port Specifications**

Connector shape (RS-232C 9-pin connector)



Pin No.	Signal Designation	Signal Function
1	CD	Carrier detection
2	RXD	Receive data
3	TXD	Send data
4	DTR	Data terminal ready
5	Ground	Ground
6	DSR	Data set ready
7	RTS	Request for transmission
8	CTS	Transmission capable
9	(Not used)	